



KR 640 R2800-2 HI



Technical data

Maximum reach	2800 mm
Rated payload	640 kg
Maximum payload	835 kg
Maximum supplementary load, rotating column / link arm / arm	550 kg / 130 kg / 150 kg
Pose repeatability (ISO 9283)	± 0.08 mm
Number of axes	6
Mounting position	Floor
Footprint	968 mm x 944 mm
Weight	approx. 2130 kg

Axis data

Motion range	
A1	±185 °
A2	-130 ° / 20 °
A3	-100 ° / 165 °
A4	±350 °
A5	±120 °
A6	±350 °
Speed with rated payload	
A1	80 °/s
A2	70 °/s
A3	70 °/s
A4	80 °/s
A5	80 °/s
A6	110 °/s

Operating conditions

Ambient temperature during opera-	0 °C to 55 °C (273 K to 328 K)
tion	

Protection rating

Protection rating (IEC 60529)	IP65
Protection rating, robot wrist (IEC	IP65 / IP67
60529)	

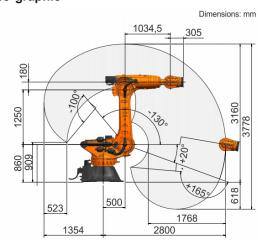
Controller

Controller	KR C5

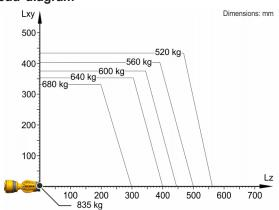
Certificates

ESD requirements IEC61340-5-1; ANSI/ESD S20.20

Workspace graphic

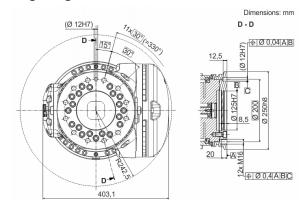


Payload diagram



The KR 640 R2800-2 HI is designed for a rated payload of 640 kg in order to optimize the dynamic performance of the robot. With reduced load center distances and favorable supplementary loads, a maximum payload of up to 835 kg can be mounted. The specific KUKA Load case must be verified using KUKA. For further consultation, please contact KUKA Service.

Mounting flange



Details provided about the properties and usability of the products are purely for information purposes and do not constitute a guarantee of these characteristics. The extent of goods delivered and services performed is determined by the subject matter of the specific contract. No liability accepted for errors or omissions.

0000-399-106 / V2.1 / 22.05.2025 / en