



# KR 8 R1440-2 arc HW E



#### Technical data

Maximum reach	1441 mm
Rated payload	8 kg
Maximum payload	11.3 kg
Maximum supplementary load, rotat-	20 kg / 15 kg / 15 kg
ing column / link arm / arm	
Pose repeatability (ISO 9283)	± 0.04 mm
Number of axes	6
Mounting position	Floor;
	Ceiling
Footprint	420 mm x 363 mm
Weight	approx. 195 kg

#### Axis data

Motion range	
A1	±170 °
A2	-185 ° / 65 °
A3	-122 ° / 178 °
A4	±165 °
A5	±140 °
A6	±350 °
Speed with rated payload	
A1	230 °/s
A2	230 °/s
A3	230 °/s
A4	430 °/s
A5	430 °/s
A6	630 °/s

### **Operating conditions**

Ambient temperature during opera-	0 °C to 45 °C (273 K to 318 K)
tion	
Cleanroom class (ISO 14644-1)	-

## Protection rating

S .	
Protection rating (IEC 60529)	IP54
Protection rating, robot wrist (IEC	IP65
60529)	

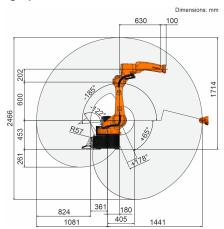
### Controller

Controller	KR C5

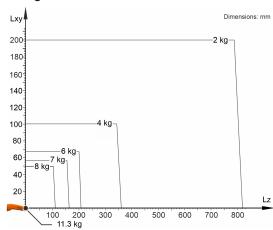
#### Certificates

ESD requirements IEC61340-5-1; ANSI/ESD S20.20

## Workspace graphic

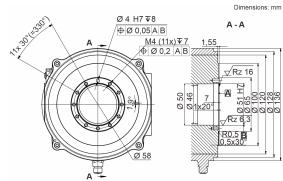


#### Payload diagram



The KR 8 R1440-2 arc HW E is designed for a rated payload of 8 kg in order to optimize the dynamic performance of the robot. With reduced load center distances and favorable supplementary loads, a maximum payload of up to 11.3 kg can be mounted. The specific KUKA Load case must be verified using KUKA. For further consultation, please contact KUKA Service.

## Mounting flange



Details provided about the properties and usability of the products are purely for information purposes and do not constitute a guarantee of these characteristics. The extent of goods delivered and services performed is determined by the subject matter of the specific contract. No liability accepted for errors or omissions.

0000-446-654 / V1.1 / 06.02.2025 / en